


Fall 2024 Fact Sheet Final

Chabot College | www.chabotcollege.edu

Student Enrollment Unduplicated Headcount 13,808 Full-Time Equivalent (FTES) 4,535.5*

*From the CLPCCD Argos Tool, as of 3/11/2025 (no exclusions)

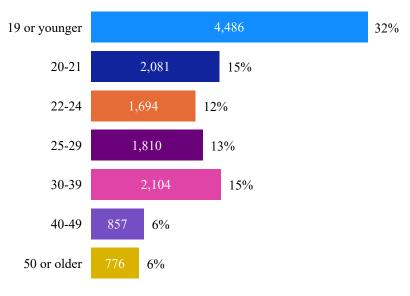
Five-Year Trend (Headcount)



Race-Ethnicity

A		
African-American/Black	1,221	8.8%
Asian American	2,108	15.3%
Filipinx	889	6.4%
Latinx	6,143	44.5%
Multi-Racial	800	5.8%
Native American and Alaska Native	17	0.1%
Pacific Islander	191	1.4%
Unknown	350	2.5%
White	2,089	15.1%

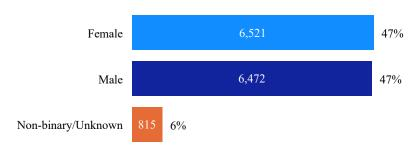
Age



Low Income

A		
Low Income*	5,833	42%
Other Students	7,975	58%

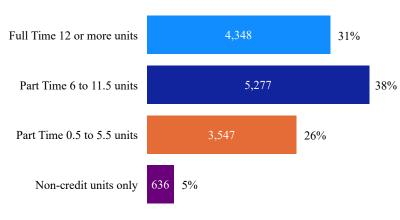
Gender



Citizenship

_		
U.S. Citizen	12,205	88%
Permanent Resident	837	6%
Student Visa	85	1%
Other	681	5%

Attendance Status



Educational Goal

Transfer (with/without AA/AS) 6,5	13	47%
AA/AS Degree Only 1,2	0	9%
Job Training 2,9	51	21%
Personal Development 1,1	53	8%
Undecided 1,6	1	12%
Other/Unknown 2	00	2%

First Generation

First Generation to attend College	5,630	46%
Parent w/ some college or BA/BS or Higher	6,614	54%

Annual Enrollment (2023-2024)

Unduplicated Headcount	Sum 23	, Fall 23 & Spr 2-	4) 19.	,636

^{*}Low income was defined as receiving PELL and/or CAL Promise grants.



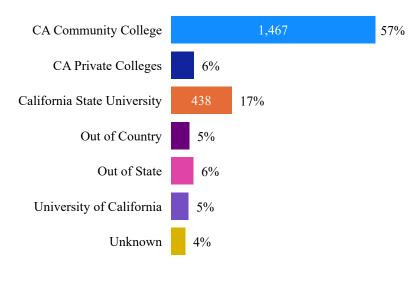
Fall 2024 Fact Sheet Final

Chabot College | www.chabotcollege.edu

Enrollment Status

First time any college	3,082	22%
First time transfer	1,457	11%
Returning transfer	1,133	8%
Continuing	7,339	53%
In High School	797	6%

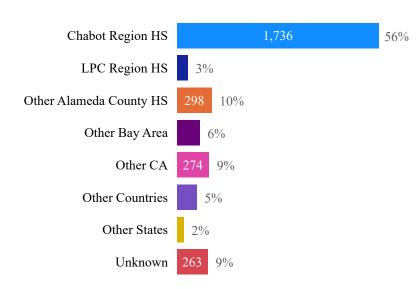
Transfer Students: Previous College



Disability Status

<u> </u>		
Any Disability	927	7%
No Disability	12,881	93%

High School Region for First-Time Any College Students



Residence

Hayward*	4,437	32%
San Leandro*	1,839	13%
Oakland	983	7%
Castro Valley*	930	7%
Union City*	722	5%
San Lorenzo*	644	5%
Fremont	521	4%
Dublin*	234	2%
Tracy	227	2%
Livermore*	217	2%
Pleasanton*	186	1%
Newark	148	1%
San Jose	118	1%
San Ramon	111	1%
Alameda	108	1%
San Diego	103	1%
Other	2,280	17%

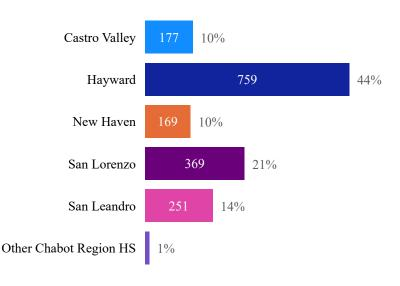
Note: *Cities in the District include Castro Valley, Hayward, San Leandro, San Lorenzo, Union City, Dublin, Livermore, and Pleasanton.

Official Residence (tuition purposes)

CA Resident/Waiver	13,200	96%
Out of State	435	3%
Foreign	173	1%

Note: "California Resident" category includes students who are exempt by law from paying non-resident tuition fees.

First-Time Any College Students From Chabot High School Districts



Source: Chabot-Las Positas Institutional Research Dataset, Fall 2024 Final Count 2/28/2025